

# Datasheet ECL-400 Series

LOL 400 OCITOS

LONMARK® Certified 24-Point Programmable Controllers





# **Applications**

- Meets the requirements of the following applications:
  - Air Handling Units
  - Multi-Zone Applications
  - Chillers
  - Boilers
  - Cooling Towers
  - Roof Top Units
- Improves energy efficiency when combined with:
  - CO<sub>2</sub> sensors as part of a demand-controlled ventilation strategy that adjusts the amount of fresh air intake according to the number of building occupants
  - Variable-frequency drives to adjust motor speed according to the instantaneous demand of the application
- Works with a wide range of wireless battery-less sensors

## **Overview**

The ECL-400 Series are microprocessor-based programmable controllers designed to control various building automation applications such as air handling units, multi-zone applications, chillers, boilers, pumps, cooling towers, and roof top units. The ECL-400 Series can also be used for lighting control applications. These controllers use the LonTalk® communication protocol and are LonMARK certified as a Static Programmable Device, guaranteeing compatibility and interoperability with other manufacturers' LonMARK certified controllers.

This series contains six models: ECL-400, ECL-403, ECL-410, ECL-413, ECL-450, and ECL-453. These models have universal inputs and outputs that are ideal for controlling a wide range of HVAC equipment. The ECL-450 and ECL-453 models have a full-color backlit-display and a jog dial for turn and select navigation to access a wide range of internal controller functions: view, set, and override values, view and modify schedules, tune PID loops with system response graphing, and view connection and communication alarms.

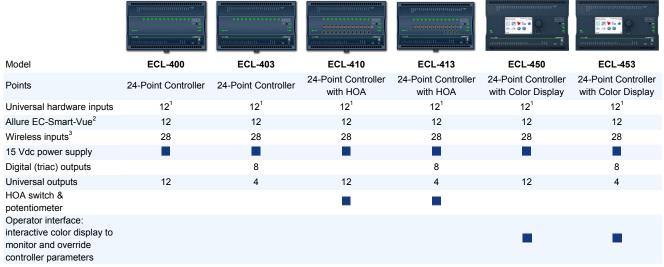
These controllers work with a wide range of sensors, such as those in the Allure  $^{\mathbb{T}}$  EC-Smart-Vue series of communicating room sensors that feature a backlit display and graphical menus. These sensors are used for indoor temperature measurement, setpoint adjustment, fan speed selection, and occupancy state override. In addition, these controllers are Open-to-Wireless  $^{\mathbb{T}}$  ready, and when paired with the Wireless Receiver, they work with a variety of wireless battery-less sensors and switches.

Custom program these controllers using EC-gfxProgram through either EC-Net<sup>AX™</sup> Pro which is powered by the Niagara<sup>AX</sup> Framework<sup>®</sup> or through any LNS<sup>®</sup>-based software such as Distech Controls' Lonwatcher 3. This allows you to quickly and easily create your own control sequences capable of meeting the most demanding requirements of any engineering specification.

# **Features & Benefits**

- Use the EC-gfxProgram's state-of-the-art visual programming wizard to customize controller operation to meet specific
  engineering requirements. EC-gfxProgram is accessible in both Niagara<sup>AX</sup> Framework-based and LNS-based software,
  allowing you to work with your preferred network management platform.
- Accelerate custom programming development by using pre-built HVAC control sequences supplied with EC-gfxProgram.
- Available with an optional Wireless Receiver that supports up to 28 wireless inputs, letting you create wire-free installations and use various wireless battery-less sensors and switches.
- LonMark Static Programmable Device certified, guaranteeing interoperability with other manufacturers' LonMark certified controllers
- With 12 software configurable universal inputs and 12 software configurable outputs, this controller series covers all medium to large-size industry-standard HVAC applications. Four of these inputs also support fast pulse count reading up to 50 Hz frequency for gas, water, and electric meters.
- 0-20mA inputs and outputs use an internal jumper that eliminates the need for external resistors.
- Highly accurate universal inputs support thermistors and resistance temperature detectors (RTDs) that range from 0
   Ohms to 350 000 Ohms, giving you the freedom of using your preferred or engineer-specified sensors, in addition to any
   existing ones.
- Rugged hardware inputs and outputs eliminate need for external protection components, such as diodes for 12V DC relays.
- Supervised HOA switches and potentiometers, allowing you to override control actions for testing purposes or when performing equipment maintenance.

### **ECL-400 Series Controllers**



- 1. The first four inputs are software configurable for pulse counting up to 50 Hz and are compatible with an S0 rated (optically-isolated) output.
- A controller can support a maximum of two Allure EC-Smart-Vue models equipped with a CO<sub>2</sub> sensor. The remaining connected Allure EC-Smart-Vue models must be without a CO<sub>2</sub> sensor.
- 3. All controllers are Open-to-Wireless ready. Available when an optional Wireless Receiver is connected to the controller. Some wireless sensors may use more than one wireless input from the controller.

# **Recommended Applications**

Model	ECL-400	ECL-403	ECL-410	ECL-413	ECL-450	ECL-453
Roof Top						
Air Handling Unit						
Multi-zone Application						
Chiller						
Boiler						
Cooling Tower						

# **Additional Features & Benefits**

## **HOA Switches & Potentiometers**



Supervised Hand-Off-Auto (HOA) switches and potentiometers that provide feedback of an operator's manual override of an output to the controller's code. HOA switches are ideal for testing purposes or when performing equipment commissioning and maintenance.

# **Operator Interface**



A large color backlit-display that allows an operator to have immediate access to internal controller data.

- View, set, and override values. The status is color coded to show if the value is in alarm or overridden.
- Visually tune PID loops with system response graphing.
- View active connection and communication alarm list.
- View and modify schedules and calendars through a graphic interface. Also create or delete schedule events, special events, and calendar entries.
- Create a list of favorites to provide quick access to commonly-used values.
- Multi-User access management.
- Multilingual interface: English, French, German, etc.

# Open-to-Wireless Series - Controller Wireless Receiver Add-on



To reduce the cost of installation, and minimize the impact on pre-existing partition walls, the Wireless Receiver enables these controllers to communicate with a line of wireless battery-less room sensors and switches. These Wireless Receivers are available in EnOcean 315MHz and 868.3MHz versions.



Note that controllers have one wireless port to support a single Wireless Receiver.

For more information about the EnOcean and Open-to-Wireless technologies, refer to the Open-to-Wireless Solution Guide. For more information about the Wireless Receiver module, refer to the <u>Wireless Receiver Datasheet</u>. These documents can be found on our web site.

2/8 ECL-400 Series

## EC-Net<sup>AX</sup> Solution

The EC-Net<sup>AX</sup> multi-protocol integration solution is web-enabled and powered by the Niagara<sup>AX</sup> Framework, establishing a fully Internet-enabled, distributed architecture for real-time access, automation and control of devices. The EC-Net<sup>AX</sup> open framework solution creates a common development and management environment for integration of LonWorks<sup>®</sup>, BACnet<sup>®</sup> and other protocols. Regardless of manufacturer and protocol, the EC-Net<sup>AX</sup> system provides a unified modeling of diverse systems and data, providing one common platform for development, management and enterprise applications.



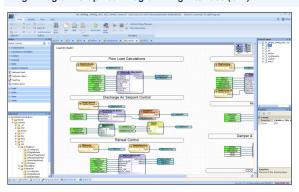
#### LONWORKS Network Services (LNS)

The LNS® client-server platform allows multiple users, running different LNS-compatible applications, to access a common source for

directory, installation, management, monitoring and control services for the network system being managed. Distech Controls' Lonwatcher is an example of a LNS-based network management tool that can use Plug-Ins to configure and monitor controllers and devices in the control system.

# EC-Net<sup>AX</sup> Wizards and LNS Plug-Ins

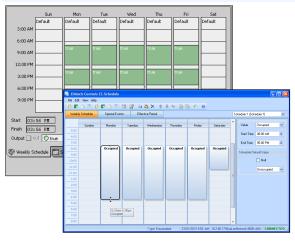
#### EC-gfxProgram Graphical Programming Interface (GPI)



Distech Controls' EC-gfxProgram is a programming tool that allows you to quickly create control sequences by "dragging and dropping" block objects and then linking the objects with a simple "click, select and release". Select objects from an extensive library of over 100 commonly used functions as well as create your own custom blocks. With a user-friendly interface and intuitive programming environment, HVAC programming could not be easier. Refer to the EC-gfxProgram datasheet for more information

- Program both ECP and ECL Series LonWorks and ECB Series BACnet controllers with the same tool.
- Supplied as freeware there are no associated licensing costs.
- Live debugging allows user to view code execution, input/output values and to detect errors in real-time.
- A code library for managing your favorite or most commonly used code or code sections.

# EC-Net<sup>AX</sup> Scheduling / EC-Schedule LNS Plugin / EC-gfxProgram EC-Schedule



Configure the controller's built-in schedules and holidays from EC-Net^AX solution (ECB and ECL series controllers), LNS (ECL series controllers), or directly from within EC-gfxProgram (ECB and ECL series controllers) with an easy-to-use point, drag, and click interface. It features a weekly schedule for regular, repeating, events by "time-of-day" and "day-of-week", while a holiday schedule is available to define events for specific days.

- Easily configure schedules using a graphical slider.
- Allows you to easily copy and paste entries. Duplicate a schedule entry for Monday to Friday.
- Special events allow you to set exceptions such as holidays to a schedule.
- Holidays can be set for recurring events such as the 9<sup>th</sup> day, or the 3<sup>rd</sup> Thursday of a given month.
- A schedule has an effective period during which it is active.
- Schedule provides Next State and Time to Next State that are ideal for use with programming functions such as Optimum Start or Morning Warm Up.

ECL-400 Series

# **Complementary Products**

## **Temperature Sensors**

#### Allure™ EC-Smart-Vue Series



Line of communicating room temperature sensors with communication jack, a backlit-display and configurable graphic menus that allow occupants to set occupancy, setpoint adjustment, fan speed, or any other system parameters. Models are available with any combination of the following options: humidity sensor, motion sensor, and  $CO_2$  sensor. The ECO-Vue<sup>TM</sup> icon ( $\sqrt[M]{r}$ ) shows how environmentally-friendly the zone's energy consumption is in real time.

#### **Allure EC-Sensor Series**



Line of discrete temperature sensors. Models are available with the following options: communication jack, occupancy override button, setpoint adjustment, and fan speed selection.

# **Open-to-Wireless Sensors and Switches**

## Allure Wireless Battery-less ECW-Sensor Series



Line of wireless, battery-less room temperature sensors. Models are available with the following options: occupancy override button, setpoint adjustment, and fan speed selection.

These sensors are available in EnOcean 315MHz and 868.3MHz versions. The controller must be equipped with a Wireless Receiver.

#### Wireless Sensors and Switches



A wide range of self-powered wireless sensors and switches, including the following: motion detector and light sensor, 2-/4-channel wireless light switches (North American and European models), outdoor temperature sensor, surface temperature contact sensor, duct temperature sensor, and more.

These sensors are available in EnOcean 315MHz and 868.3MHz versions. The controller must be equipped with a Wireless Receiver.



For more information about the available wireless sensors and switches, refer to the Open-to-Wireless Solution Guide which can be found on our web site.

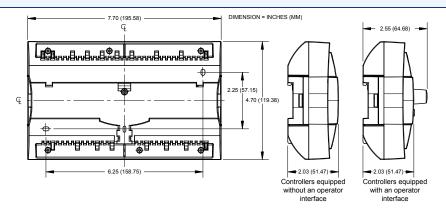
## Relay and Relay Base



A SPDT (NO/NC) dry contact relay with a 12VDC coil. This relay's low-power coil allows a controller's universal output to control high-power loads. Optional hardware available includes a din-rail mountable socket base and a red LED for relay status indication.

For more information on these or other Distech Controls products, refer to our web site.

4/8 **ECL-400 Series** 



# **Product Specifications**

- ECL-450/ECL-453

1.28lbs (0.58kg)

Power		Inputs	
Voltage	24VAC/DC; ±15%; 50/60Hz; Class 2	Input Types	Universal; software configurable
Protection Power Consumption <sup>1</sup>	3.0A user-replaceable fuse	-Voltage	<ul> <li>0 to 10VDC (40kΩ input impedance)</li> <li>0 to 5VDC (high input impedance)</li> </ul>
- ECL-400/ECL-410 - ECL-403/ECL-413	22 VA typical plus all external loads <sup>1</sup> , 60 VA max. 22 VA typical plus all external loads <sup>1</sup> , 50 VA max.	-Current	0 to 20mA with 249Ω jumper configurable internal resistor
- ECL-450	25 VA typical plus all external loads <sup>1</sup> , 63 VA max.	-Digital	Dry contact
- ECL-453	25 VA typical plus all external loads <sup>1</sup> , 53 VA max.	-Pulse	UI1 to UI4; 50Hz maximum; Min 10ms On/10ms Off
Interoperability	,		- SO output compatible
Communication	LonTalk protocol		UI5 to UI12: 1Hz maximum; Min 500ms On/500ms Of
Transceiver	FT 5000 Free Topology Smart Transceiver		- Dry contact
Channel	TP/FT-10; 78Kbps	-Resistor	0 to 350 K $\Omega$ . All thermistor types that operate in this
LONMARK Interoperability	Version 3.4		range are supported. The following temperature
Guidelines			sensors are pre-configured:
Device Class	Static Programmable Device	Thermistor	10KΩ Type 2, 3 (10KΩ @ 77°F; 25°C)
LONMARK Functional		Platinum	Pt1000 (1KΩ @ 32°F; 0°C)
Profile		Nickel	RTD Ni1000 (1KΩ @ 32°F; 0°C)
- Input objects	Open-Loop Sensor #1		RTD Ni1000 (1KΩ @ 69.8°F; 21°C)
<ul> <li>Output objects</li> </ul>	Open-Loop Actuator #3	Input Resolution	16-bit analog / digital converter
<ul> <li>Node object</li> </ul>	Node object #0	Power Supply Output	15VDC; maximum 240mA (12 inputs × 20mA each)
- Real Time Clock	Real Time Keeper #3300	Outputs	
- Scheduler	Scheduler #20020	Digital	24VAC Triac, digital (on/off), floating, or PWM;
- Calendar	Calendar #20030		software configurable
- Programmable Device	Static Programmable Device #410		- 0.5A continuous
Hardware			<ul> <li>1A @ 15% duty cycle for a 10-minute period</li> </ul>
Processor	STM32 (ARM Cortex™ M3) MCU, 32 bit		- PWM control: adjustable period from
CPU Speed	72 MHz		2 to 65sec.
Memory	1 MB Non-volatile Flash (applications)		- Floating control:
	2 MB Non-volatile Flash (storage) 96 kB RAM		- Min pulse on/off: 500msec.
Real Time Clock (RTC)	Built-in Real Time Clock with rechargeable battery		Adjustable drive time period     External power supply
rteal Time Glock (ICTG)	Network time synchronization is initially required	Universal	Linear (0-10VDC)
RTC Battery	20 hours charge time, 20 days discharge time	O'III VOI OCI	Digital (on/off), PWM, or floating (0 - 12VDC)
5 24	Up to 500 charge / discharge cycles		0-20mA (jumper configurable); software configurable
Status Indicator	Green LEDs: power status & LAN TX		Built-in snubbing diode to protect against back-EMF,
	Orange LEDs: service & LAN RX		for example when used with a 12VDC relay.
Communication Jack	LON <sup>®</sup> mono audio jack		- PWM control: adjustable period from
Environmental			2 to 65sec.
Operating Temperature	32°F to 122°F; 0°C to 50°C		- Floating control:
Storage Temperature	-4°F to 122°F; -20°C to 50°C		- Min pulse on/off: 500msec.
Relative Humidity	0 to 90% Non-condensing		<ul> <li>Adjustable drive time period</li> </ul>
Enclosure			- HOA: Hand-Off-Auto switch (when equipped)
Material	FR/ABS		- Hand position potentiometer range: 0-12.5VDC
Color	Black & blue casing & grey connectors		- 60mA maximum @ 12VDC (140°F; 60°C)
Dimensions		Load Resistance	- Minimum 200 $\!\Omega$ for 0-10VDC and 0-12VDC outputs
- ECL-400/ECL-403/	7.7 W × 4.7 H × 2.03" D		- Maximum $500\Omega$ for 0-20mA output
ECL-410/ECL-413	(195.58 × 119.38 × 51.47mm)	Auto-reset Fuse	- 60mA @ 140°F; 60°C
- ECL-450/ECL-453	7.7 W × 4.7 H × 2.55" D		- 100mA @ 68°F; 20°C
	(195.58 × 119.38 × 64.68mm)	Output Resolution	10-bit digital / analog converter
Shipping Weight	•		
- ECL-400/ECL-403/	1.17lbs (0.53kg)		
ECL-410/ECL-413			
ECI 450/ECI 453	1 28lbs (0 58kg)		

ECL-400 Series 5/8

# **Product Specifications (continued)**

Wireless Receiver<sup>2</sup>

Communication EnOcean wireless standard

Number of wireless inputs<sup>3</sup>

Supported Wireless Wireless Receiver (315) Receivers Wireless Receiver (868) Cable Telephone cord

- Connector 4P4C modular jack - Length 6.5ft; 2m

Standards and Regulation

EN61000-6-3: 2007; Generic standards for CE -Emission

residential, commercial and light-industrial

environments

-Immunity EN61000-6-1: 2007; Generic standards for

residential, commercial and light-industrial

UL916 Energy management equipment

Plastic housing, UL94-5VB flammability rating

environments

FCC

This device complies with FCC rules part 15, subpart B, class B FC ( E

**Communication Protocols** 

ECL-450 & ECL-453 Display

Backlit-color LCD

RS-485

2.8" (71mm) diagonal

400 W  $\times$  240 H pixels (WQVGA)

Up to 12, in daisy-chain configuration

Cat 5e, 8 conductor twisted pair

2.4 L × 1.4" H (61.2 × 36.7mm)

Display Type

Display Resolution

Menu Navigation

Communication

controller

Connector

Cable

Effective Viewing Area

Allure EC-Smart-Vue

Number of sensors per



Jog dial turn and select navigation with Exit button

UL Listed (CDN & US) Material4

ը (Մ) us CEC Appliance Database Appliance Efficiency Program<sup>5</sup>

External loads must include the power consumption of any connected modules such as an Allure EC-Smart-Vue. Refer to the respective module's datasheet for related power consumption information.

Available when an optional external Wireless Receiver module is connected to the controller. Refer to the Open-to-Wireless Solution Guide for a list of 2. supported EnOcean wireless modules.

Some wireless modules may use more than one wireless input from the controller.

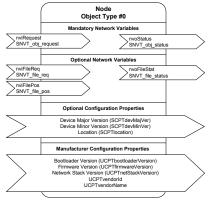
Plenum rating per UL1995

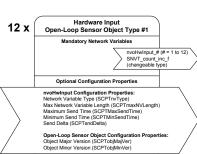
All materials and manufacturing processes comply with the RoHS directive wolfs and are marked according to the Waste Electrical and Electronic 4. Equipment (WEEE) directive

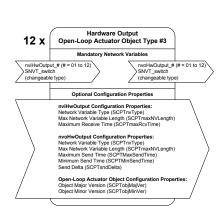
California Energy Commission's Appliance Efficiency Program: The manufacturer has certified this product to the California Energy Commission in accordance with California law.

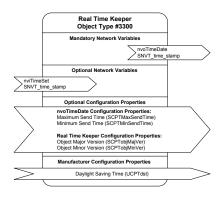
**ECL-400 Series** 6/8

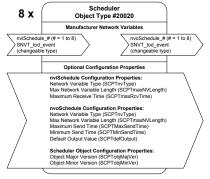
## **Functional Profile**

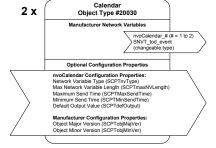


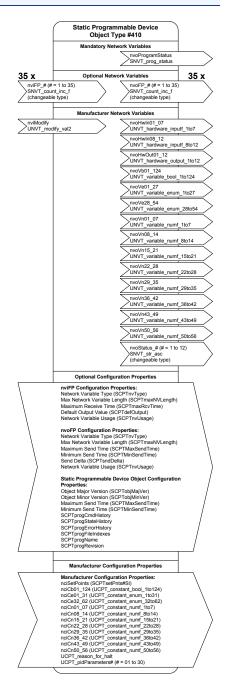












ECL-400 Series 7/8

Total Quality Commitment
All Distech Controls product lines are built to meet rigorous quality standards. Distech Controls is an ISO 9001 registered company.
©, Distech Controls Inc., 2012. All rights reserved. Specifications subject to change without notice.  Images are simulated. Distech Controls, the Distech Controls logo, Open-to-Wireless, Innovative Solutions for Greener Buildings, ECO-Vue, and Allure are trademarks of Distech Controls Inc.; LonWorks, LON, LonMark, LNS, LonTalk are registered trademarks of Echelon Corporation; Niagara <sup>AX</sup> Framework is a registered trademark of Tridium, Inc.; ARM Cortex is a registered trademark of ARM Limited; BACnet is a registered trademark of ASHRAE; Windows, Visual Basic.Net are registered trademarks of Microsoft Corporation. EnOcean is a registered trademark of EnOcean GmbH. All other trademarks are property of their respective owners.