

IntesisBox[®] ME-AC-ENO-1 / 1C v.1.0.6

EnOcean Interface for Mitsubishi Electric air conditioners.

ME-AC-ENO-1 and ME-AC-ENO-1C devices allow a complete and natural integration of Mitsubishi Electric air conditioners with EnOcean control systems both in their 868 MHz (ME-AC-ENO-1) and 315 MHz (ME-AC-ENO-1C) versions.

Compatible with all models of Domestic and Mr.Slim lines of air conditioners. Other models from different lines are compatible too (check section 4).

1. Main Features:

- · Reduced dimensions.
- Quick installation.
- External power not required.
- · Direct connection to the AC indoor unit.
- Fully EnOcean interoperable.
- Multiple profiles
- Control of the AC unit based in the ambient temperature read by the own AC unit, or in the ambient temperature read by any EnOcean thermostat.
- Total Control and Monitoring of the AC unit from EnOcean, including monitoring of AC unit's state of internal variables, and error indication and error code.
- AC unit can be controlled simultaneously by the IR remote control of the AC unit and by EnOcean devices.
- Implements the newly approved HVAC EEP's.
- · Advanced room control functionalities.

2. Typical application

In Figure 2.1 it is shown a typical application of ME-AC-ENO-1 / 1C in a hotel room. The different devices that can control the A.C unit, like switches, Key cards, window contacts, are connected to it through the ME-AC-ENO-1 / 1C.

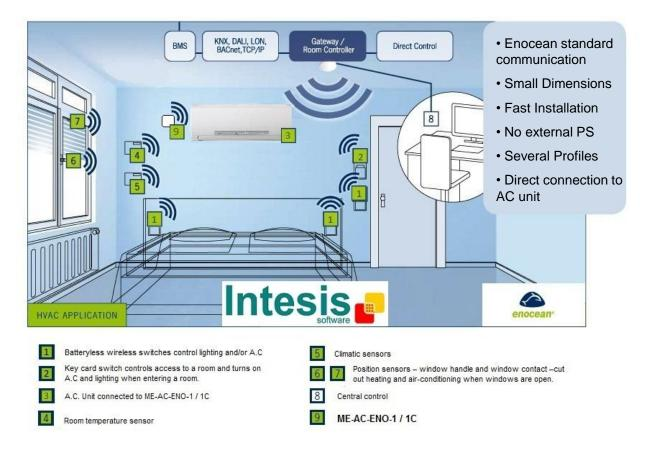


Figure 2.1 Typical application of ME-AC-ENO-1 / 1C in a hotel room

A schematic view of what it could be the application shown in Figure 2.1 can be seen in Figure 2.2. The connection diagram of the A.C with the ME-AC-ENO-1 / 1C and some of the supported EnOcean devices are shown

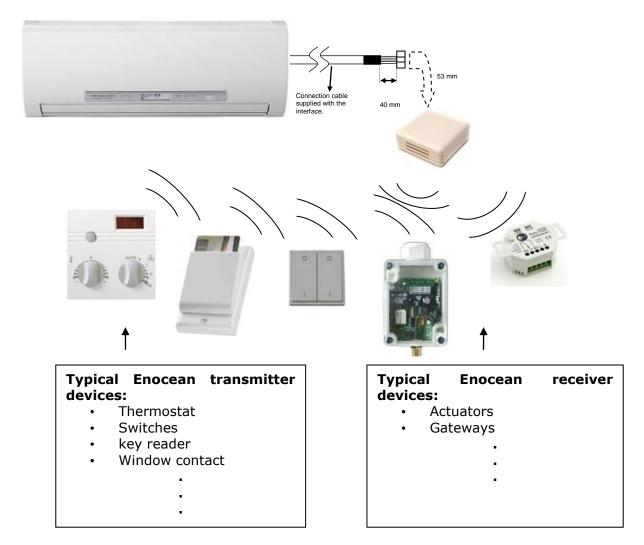


Figure 2.2 Example of ME-AC-ENO-1 / 1C control or actuation devices

3. IntesisBox ME-AC-ENO-1 / 1C EnOcean Interface

	EnOcean Interface
Devices	ME-AC-ENO-1: Transceiver @ 868 MHz
	ME-AC-ENO-1C: Transceiver @ 315 MHz
Virtual signals	Virtual signals: • Alarm State (0/1) • Window contact (0/1)
Configurable capabilities	Up to 16 transmission profiles and 16 reception profiles

Table 3.1 General characteristics

Coverage distance	Conditions
< 30 m	Under ideal conditions: Broad room, no obstacles and good antenna position.
< 20 m	The room is filled with furniture and people And penetration through up to 5 dry walls or up to 2 brick walls or up to 2 aero concrete walls
< 10 m	Identical to the previous case but the receiver is placed to a room corner or range along a narrow floor.
< 1 m	Metal-reinforced ceilings at upright penetration angle (in strong dependence of reinforcement density and antenna positions).

Table 3.2 Device coverage distance

3.1 Reception

Number of profiles	10
Number of devices in each profile	5 ^{1 2}
Number of signals in each profile	6

Profile Index Rx	Signal	EEP
0	On/Off	[05-02-xx] [05-03-xx] [06-00-01] [07-10-01] [07-10-02] [07-10-05]
1	Mode	[05-02-xx] [05-03-xx]
2	Fan Speed	[05-02-xx] [05-03-xx] [07-10-01] [07-10-02] [07-10-04] [07-10-07] [07-10-08] [07-10-09]
3	Vane position	[05-02-xx]
4	Set point Temperature	[05-02-xx] [05-03-xx] [07-10-01] [07-10-02] [07-10-03] [07-10-04] [07-10-05] [07-10-06] [07-10-0A] [07-10-10] [07-10-11] [07-10-12]
5	Ambient Temperature	[07-02-05][07-02-06][07-10-01][07-10-02][07-10-03] [07-10-04][07-10-05][07-10-06][07-10-07][07-10-08]

 $^{^{1}}$ Profile index 5 and 7 can handle only one device

Intesis URL email tel http://www.intesis.com info@intesis.com +34 938047134

 $^{^{2}}$ Profiles E and F can handle up to 5 devices with normal preceadure or 1 if use the Multiteach-in process. More info in the User Manual

	(virtual)	[07-10-09][07-10-0A][07-10-0B][07-10-0C][07-10-0D]
		[07-10-10][07-10-11][07-10-12][07-10-13][07-10-14]
6	Window contact	[05-02-xx] [05-03-xx] [06-00-01] [07-30-02]
7	KEY CARD	[05-04-01]
8	Occupancy	[07-07-01] [07-08-01] [07-08-02]
	sensor	
Е	A.C profile 1	[07-20-10][07-10-03][07-20-11]
F	A.C profile ²	[07-20-10] [07-10-03] [07-20-11]

3.2 Transmission

Number of profiles	10
Number of signals in each profile	6

Profile Index Tx	Signals	EEP
0	On/Off	[05-02-01]
1	Alarm State	[05-02-01]
2	Set point Temperature	[07-02-05]
3	Ambient Temperature	[07-02-05]
4	Ambient Temperature, Set point Temperature, Fan Speed, On/Off	[07-10-01]
5	AC interface: Mode, fan speed, vane position, sensors and on/off	[07-20-10]
6	Set point Temperature, Ambient Temperature	[07-10-03]
7	AC interface: AC Error code, Error state and disablements	[07-20-11]
8 to D	N/A	
E	AII	$ \begin{bmatrix} 07-20-10]^3 \\ [07-10-03] \\ [07-20-11] $
F	All	[07-20-10] ³ [07-10-03] [07-20-11]

Intesis URL email tel http://www.intesis.com info@intesis.com +34 938047134

¹ It doesn't enable Virtual temperature ² It enables Virtual temperature

Multiteach-in process: The three EEp's are sent one after the other pressing the teach-in button only once. More info in the User Manual

4. IntesisBox ME-AC-ENO-1 / 1C Mitsubishi Interface

	Mitsubishi Interface
AC Indoor Unit	MFZ-KA
Types	MLZ-KA
compatibility	MSZ-KA
	MSZ-FD
	MSZ-GA
	MSZ-GB
	MSZ-GC
	MSZ-GE
	MSZ-SF
	PCA-RP GA
	PCA-RP KA
	PEA-RP200
	PEA-RP400
	PEAD-JA
	PEAD-RP
	PEFY-P xx VMA-E
	PEH-RP200-250
	PKA-RP35-50HAL
	PKA-RP60-71-100KAL
	PKA-RP100FAL
	PLA-RP AA2
	PLA-RP BA
	PSA
	SEZ-KA
	SEZ-KD
	SLZ-KA

5. Technical specifications

Envelope	ABS (UL 94 HB). 2,5 mm thickness
Dimensions	71 x 71 x 27 mm
Weight	60g
Color	White
Power supply	12V, 35mA typical
	Doesn't require external power supply (supplied by the AC Unit)
Mounting	Wall
options	
LED indicators	1 x AC unit state
(internal)	1 x EnOcean state
Configuration	Teach-in and Learning EnOcean protocol
	PC configuration ¹
Operating	From -25°C to 85°C
Temperature	
Operating	<93% HR, no condensation
humidity	
Stock humidity	<93% HR, no condensation
RoHS	Compliant with RoHS directive (2002/95/CE).
conformity	
Certifications	DK-AC-ENO-1:
	• CE
	DK-AC-ENO-1C:
	• FCC (<i>ID: SZV-STM300C</i>)
	• IC (ID: 5713A-STM300C)

Intesis URL email tel http://www.intesis.com info@intesis.com +34 938047134

 $^{^{1}\,}$ Not available at the moment

6. Dimensions

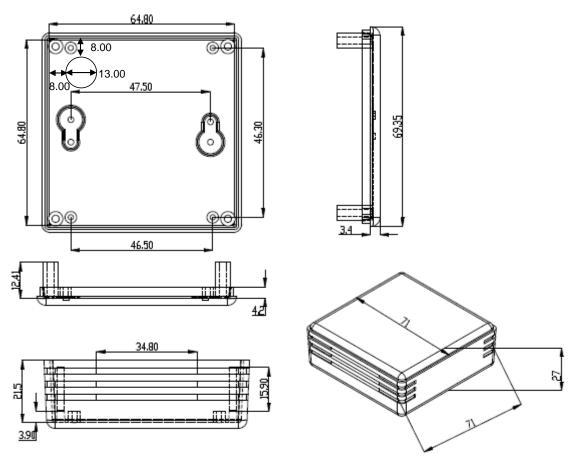


Figure 6.1 Device dimensions